A customer satisfaction survey of J-STAGE user in 2016

table of contents	2
■table of contents ••••••••••••••••••••••••••••••••••••	P2 P3 P4
[Detail]	
 How many times do you usually use J-STAGE? Overall, how satisfied were you with the e-journals service of J-STAGE? Have you registered for "My J-STAGE"? Select function to use in "My J-STAGE". 	P6 P7 P8 P9
[Questionnaire]	

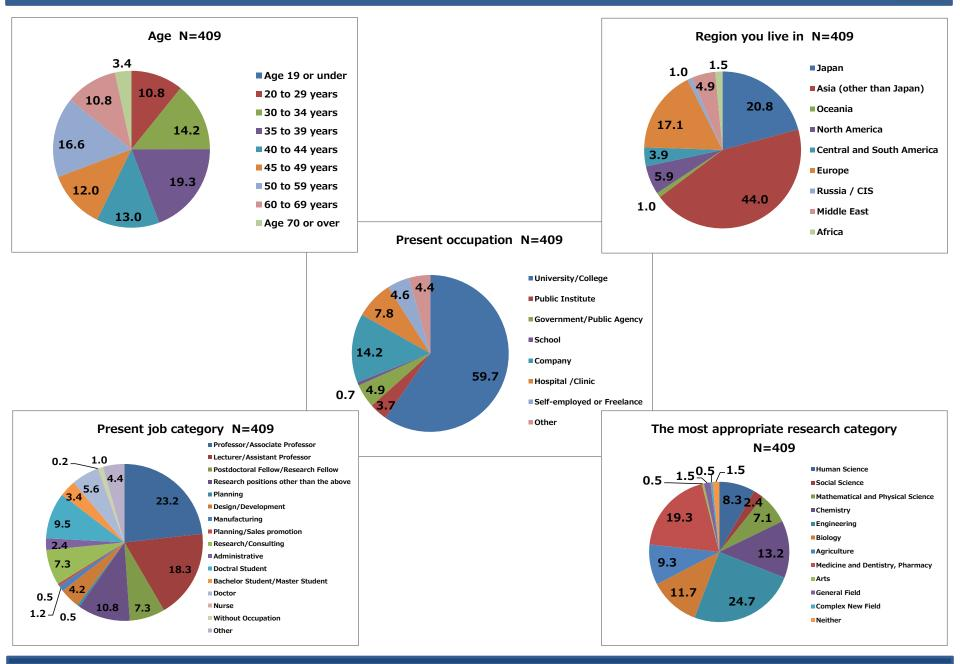
Questionnaire

P11

•

Research objectives	For major information services JST provides, user base and usage of each service, conducted a survey of satisfaction, etc., to take advantage of the result business planning and evaluation, the public relations activities.
conditions	J-STAGE User
Number of people	409
Method	Internet Research
period	20/1/2016~18/2/2016

Profile



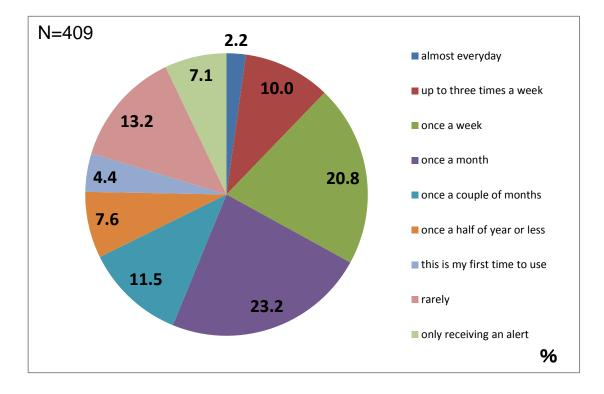
Detail

<type>

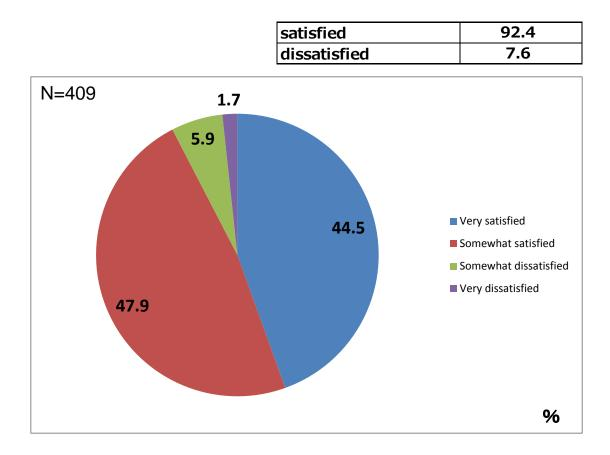
SA·····Single MA····· Malti NA·····Number FA·····Free

How many times do you usually use J-STAGE?

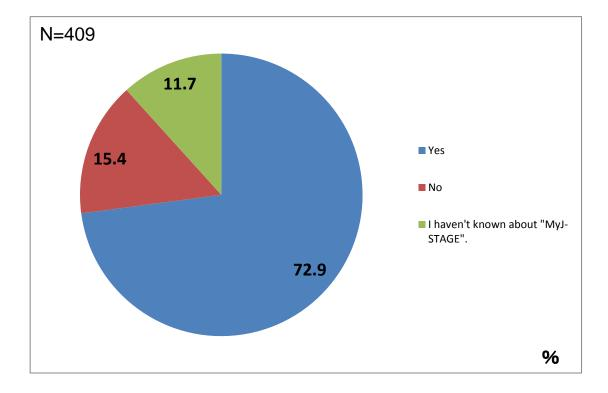
Q1. How many times do you usually use J-STAGE?(Select one)



Q2. Overall, how satisfied were you with the e-journals service of J-STAGE?(Select one)

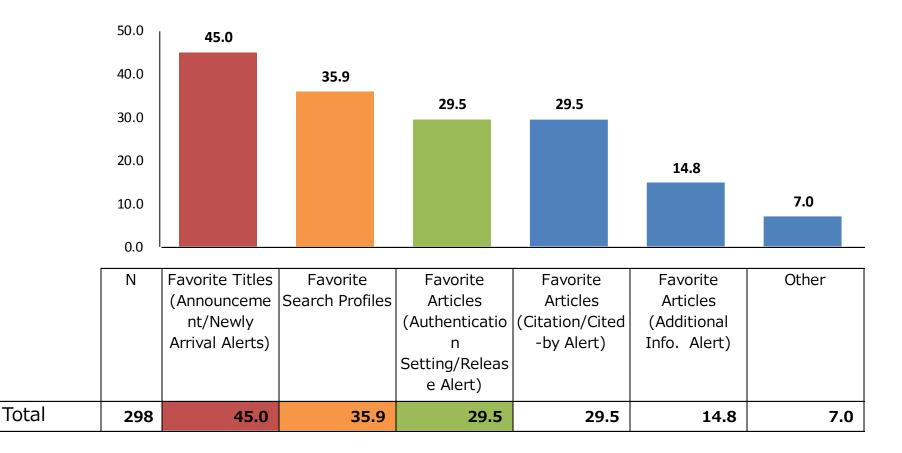


Q4. Have you registered for "My J-STAGE"?(Select one)



Select function to use in "My J-STAGE".

Q5. Select function to use in "My J-STAGE". (Select all that apply)





Questionnaire

Q1. How many times do you usually use J-STAGE?(Select one)

- 1. almost everyday
- 2. up to three times a week
- 3. once a week
- 4. once a month
- 5. once a couple of months
- 6. once a half of year or less
- 7. this is my first time to use
- 8. rarely
- 9. only receiving an alert (for "My J-STAGE" users)

Q2. Overall, how satisfied were you with the e-journals service of J-STAGE?(Select one)

- 1. Very satisfied
- 2. Somewhat satisfied
- 3. Somewhat dissatisfied
- 4. Very dissatisfied

Q3. Why did you the answer by the previous question?

Q4. Have you registered for "My J-STAGE"?(Select one)

- 1. Yes
- 2. No
- 3. I haven't known about "MyJ-STAGE".

Q5. Select function to use in "My J-STAGE". (Select all that apply)

- 1. Favorite Search Profiles
- 2. Favorite Titles (Announcement/Newly Arrival Alerts)
- 3. Favorite Articles (Authentication Setting/Release Alert)
- 4. Favorite Articles (Citation/Cited-by Alert)
- 5. Favorite Articles (Additional Info. Alert)
- 6. Other

Q50ther.

Q6. Any additional comments:

Q7. Age:(Select one)

- 1. Age 19 or under
- 2. 20 to 29 years
- 3. 30 to 34 years
- 4. 35 to 39 years
- 5. 40 to 44 years
- 6. 45 to 49 years
- 7. 50 to 59 years
- 8. 60 to 69 years
- 9. Age 70 or over

Q8. Region you live in: (Select one)

- 1. Japan
- 2. Asia (other than Japan)
- 3. Oceania
- 4. North America
- 5. Central and South America
- 6. Europe
- 7. Russia / CIS
- 8. Middle East
- 9. Africa

Q9. Present occupation(Your main job):(Select one)

- 1. University/College
- 2. Public Institute
- 3. Government/Public Agency
- 4. School
- 5. Company
- 6. Hospital /Clinic
- 7. Self-employed or Freelance
- 8. Other

Q90ther.

Questionnaire

Q10. Present job category(Your main job):(Select one)

- 1. Professor/Associate Professor
- 2. Lecturer/Assistant Professor
- 3. Postdoctoral Fellow/Research Fellow
- 4. Research positions other than the above
- 5. Planning
- 6. Design/Development
- 7. Manufacturing
- 8. Planning/Sales promotion
- 9. Research/Consulting
- 10. Administrative
- 11. Doctral Student
- 12. Bachelor Student/Master Student
- 13. Doctor
- 14. Nurse
- 15. Without Occupation
- 16. Other

Q100ther.

Q11. The most appropriate research category:(Select one)

- 1. Human Science
- 2. Social Science
- 3. Mathematical and Physical Science
- 4. Chemistry
- 5. Engineering
- 6. Biology
- 7. Agriculture
- 8. Medicine and Dentistry, Pharmacy
- 9. Arts
- 10. General Field
- 11. Complex New Field
- 12. Neither